

# TECHNICAL RIDER



"Experience the magic and joy of Viennese music."

TO LEARN MORE ABOUT US, PLEASE VISIT OUR WEBSITE AT

www.schoenbrunnorchester.com



### TABLE OF CONTENTS

- 06 STAGE PLAN
- 08 ORCHESTRA CAST
- 08 LIST OF INSTRUMENTS
- 10 CARGO INFORMATION
- 11 ACCOMMODATION
- 11 FLIGHT TICKETS
- 12 CONTACT

This document outlines the essential technical requirements needed for flawless performance of the Schönbrunn Palace Orchestra.

Its aim is to prevent any misunderstandings and ensure the event's success.

### STAGE INSTRUCTIONS

### **PARKING**

In the area behind the stage for one orchestra bus and one delivery truck.

#### **STAGE**

The stage should be at least 12 meters wide and 8 meters deep, divided into two sections:

- The area of the orchestra is 12 meters wide and 6 meters deep.
- The area in front of the orchestra for singer is 12 meters wide and 2 meters deep.

Two risers are required for the woodwinds and brass section:

- 1. riser: 8 m x 2 m / 20 cm high
- 2. riser: 6 m x 2 m / 40 cm high

### ORCHESTRA CHAIRS

- 18 chairs for the musicians
- 5 (small) extra chairs
- 1 percussion chair
- 1 double-bass-chairs (without arm-rests!)

### **MUSIC STANDS**

- 15 music stands for the musicians are necessary. (like marked on stage plan, page 6)
- 1 very stable conductor's music-desk.

### LIGHTING PLAN

It depends on the concert program.

#### **MERCHANDISING**

The Merchandising of non-food articles is the exclusive right of PHI. No charge may be made for the erection of stands.

#### **MICROPHONES**

Please have a look at the microphone arrangement on page 7.

### FLORAL DECORATION

- Low-height floral decoration can be arranged across the complete width of the front edge of the stage. Hanging flowers are preferred (ferns, ivy, etc.).
- Plants with a strong aroma should not be chosen.
- The flowers should also have as little pollen as possible.
- The flowers should be placed on the morning of the performance.
- Approximately 20 small trees (1.5m 2.0m high) are to be distributed to the right and left of the stage behind the barrier (in front of the visibility-protection barrier).

### ORCHESTRA SET-UP

The set-up of the ensemble takes place on the day of performance after arrival.

#### ORCHESTRA REHEARSAL

- An orchestra rehearsal takes place after arrival.
- The rehearsal takes about maximum two hours and must be finished about 30 minutes before the audience enters the concert hall.

#### **TOILETS**

Sufficient clean toilets with wash possibilities for the number of people named above are to be provided behind the stage area.

#### **CATERING**

- Coffee, tea, juices, soft drinks (Coca-Cola, Fanta, Sprite, etc...) and mineral water in sufficient quantities for 23 people are to be available during the complete production time.
- Please don't forget necessities such as cups, mugs, spoons, sugar, milk, lemon juice, etc.

### **DRESSING ROOMS**

- All **four dressing rooms** (1 for the conductor, 1 for the soloist, and 2 for the musicians) must be erected 2 hours before the beginning of the performance.
- If possible, dressing room labelling is to be carried out by the promoter.
- The dressing rooms must be capable of being locked, and the key must be given to the PHI-tour manager.
- The heating and ventilation must be in operational condition.

### **Conductor:**

### The room should include the following:

- 1 table for drinks
- 2 chairs
- 1 waste basket
- 1 standing mirror with clamp lights
- clothing racks with clothes hangers

### **Soloist:**

### The room should include the following:

- 1 table for drinks
- 2 chairs
- 1 waste basket
- 1 standing mirror with clamp lights
- clothing racks with clothes hangers

# Ensemble women:

### A room or tent for approximately 10 people with:

- appropriate seating, tables,
- storage space for instruments,
- 2 standing mirrors with clamp lights,
- sufficient large clothing racks with clothes hangers,
- ash trays & waste baskets.

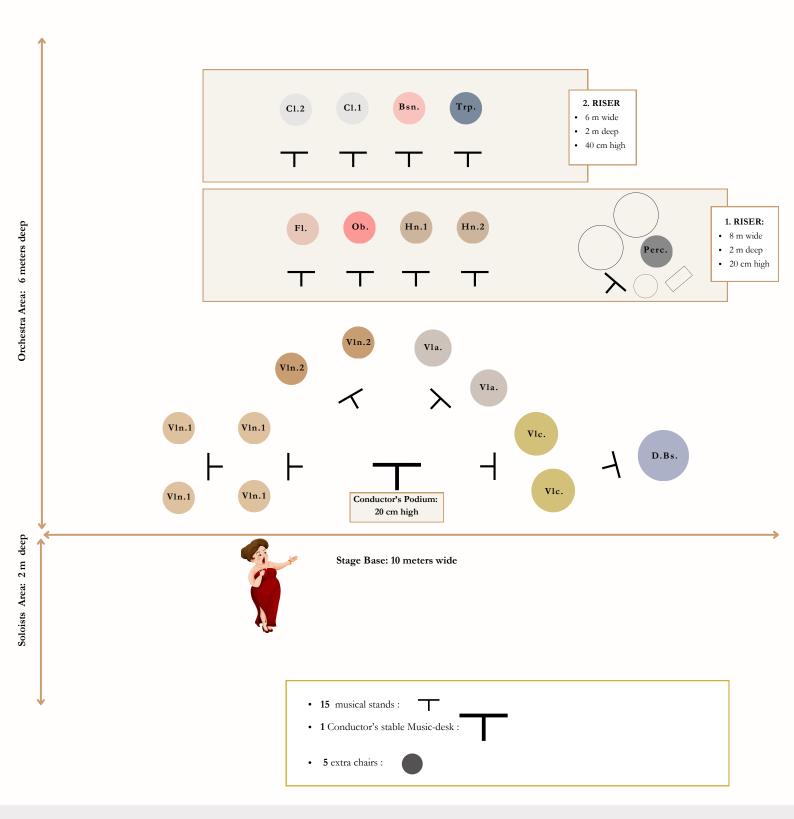
### Ensemble men:

### A room or tent for approximately 10 people with:

- appropriate seating, tables,
- storage space for instruments,
- 2 standing mirrors with clamp lights,
- sufficient large clothing racks with clothes hangers,
- ash trays & waste baskets.

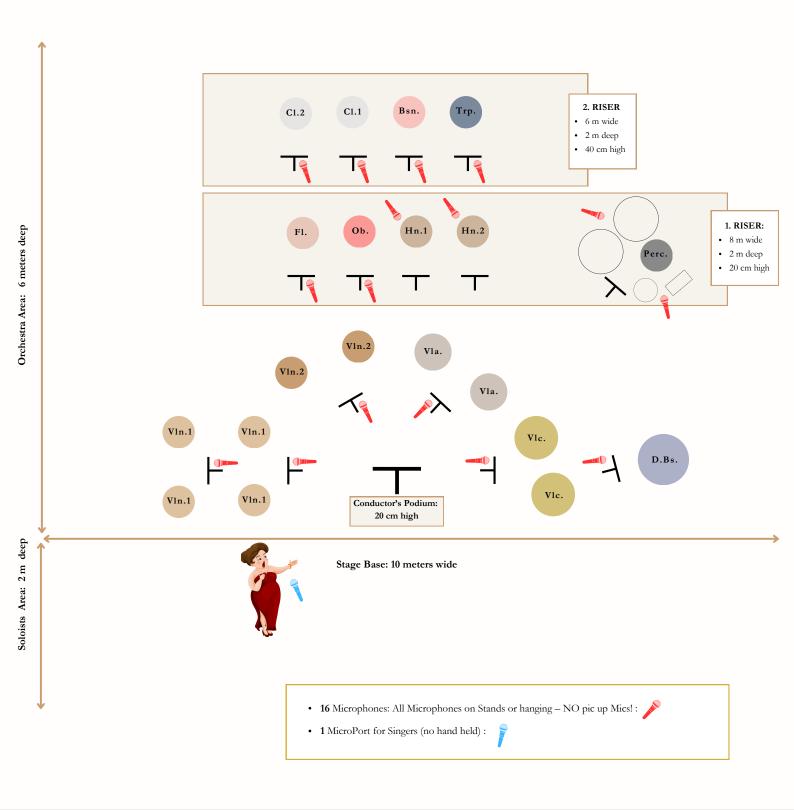
# **STAGE PLAN**

### Natural Acoustics



# **STAGE PLAN**


### Microphone SET-UP



# ORCHESTRA CAST & LIST OF THE INSTRUMENTS

### **ORCHESTRA WITH 20 MEMBERS:**

- 1 Flute (Fl.)
- 1 Oboe (Ob.)
- 2 Clarinets (Cl.1, Cl.2)
- 1 Bassoon (Bsn.)
- 2 Viennese Horns (Hn.1, Hn.2)
- 1 Trumpet (Tpt.)
- 1 Percussion \*) (Perc.)
- 4 First Violins (Vl.1)
- 2 Second Violins (Vl.2)
- 2 Violas (Vla.)
- 2 Violoncellos (Vcl.)
- 1 Double Basses (D.Bs.) \*)





### \*) THE LOCAL PRODUCER SHALL PROVIDE:

- 2 Timpani 25 & 28 inches with pedal (preferably timpani by "LUDWIG" company)
- One complete Drum Set incl. High Hat, Snare Drum, Bass Drum, Cymbal with Stands in case bringing own instruments is not an option.
- 1 Double-Bass 4 String (!!) in case bringing own instrument ("Mobilbass") is not an option



# **CARGO INFORMATION**

### IN CABIN CARGO FOR ENSEMBLE:

(Extra flight tickets needed!)

AMOUNT	NAME	VOLUME in cm	WEIGHT approx.	CONTENT in <u>one</u> container
2	Cello Container	55 x 35 x 136	6,5 kg	1 Violoncello

### CARGO\* FOR ORCHESTRA:

\*Check in as oversize luggage

AMOUNT	NAME	VOLUME in cm	WEIGHT approx.	CONTENT in <u>one</u> container
1 *)	Snare Drum	approx. 40 x 40 x 20	10 kg	1 Snare Drum
1 *)	Big Drum - Container	50 x 79 x 70	15 kg	1 Big Drum
1 *)	Double Bass - Container	50 x 50 x 140	30 kg each	1 Double Bass ("Mobilbass")
1 *)	Percussion - Container	40 x 60 x 30	20 kg	Percussion Instruments

<sup>\*)</sup> If it is not possible to bring own instruments, please see at

<sup>&</sup>quot;THE LOCAL PROMOTER SHALL PROVIDE" on page 09.

### **ACCOMMODATION**

#### **ORCHESTRA MUSICIANS:**

• 20 Standard Room

#### **SOLOISTS:**

• 1 Superior Room

#### **CONDUCTOR:**

• 1 Superior Room

### **TOUR MANAGER:**

• 1 Superior Room

### **TOTAL: 23 PERSONS**

- 20 Standard Room
- 3 Superior Room

### **FLIGHT TICKETS**

### **ORCHESTRA MUSICIANS:**

- 20 Economy Class
- 2 Cello Ticket

### **SOLOIST:**

• 1 Economy Class

### **CONDUCTOR**

• 1 Economy Class

### **TOUR MANAGER:**

• 1 Business Class

### **TOTAL: 25 TICKETS**

- 22 Economy Class Ticket
- 1 Business Class Ticket
- 2 Cello Ticket



We are looking forward to our upcoming performance at your venue.

If you have any questions about the technical requirements,

please don't hesitate to reach out to us.

### Peter Hosek, MA

Managing Director

peter.hosek@imagevienna.com

### Mag. Maša Prebanda

Project Manager

masa.prebanda@imagevienna.com

